

2025 Pocket Portfolio



Discover premium seating solutions — at a fraction of the price.

Fortune 500 companies rely on us for smart, innovative solutions.



California born and bred

We're a leading manufacturer of commercial solutions in the U.S. — and #1 in task chairs. From tables and lounge to screens and more, we've been the go-to destination for comprehensive, build-to-order solutions for over 25 years. We combine award-winning design with the fastest lead times around, and our design and planning services can turn product innovation into your space inspiration. We're able to build almost any specification you want, deliver it when you need it, and offer a level of value no one can match. It's all part of our indie California spirit and drive to be the one place you go for all of your spaces.

Table of Contents

P/4 P/5 P/6 P/7 P/8	Task Chairs Lavo, Torsa, Novo Focus, Knack, Vectra Focus 2.0, Amplify, Non-Stop Hexy, Wit, ReAlign Ozmo, Mavic, TR2
P/9 P/10	Executive & Conference Chairs Sephen, Sona, Prava Glove
P/11 P/12 P/13 P/14	Stacking/Nesting Chairs Flyte, Movi, Rio Lumin, InFlex, Relay Rowdy, Anytime, Qwiz Sprout, Orbix
P/15 P/16 P/17	Side/Guest Chairs Cora, Freelance, Mika Ioniq, Wit Side, Achieve Axys, Focus Side, Baja
P/18 P/19 P/20	Lounge Sable, Lumo, Clova Axys, Gobi, Envoi Composium, Cameo, Visit Modular, Nano
P/21	Lounge/Tandem Paséa, Kindl, Aviera
P/22 P/23	Occasional Cameo, Kindl Linking Tables, Aviera Mezzanine, Uni
P/24	Training/Meeting/Café Tables Parallon, Tensor, Ocala
P/25	Height-Adjustable Desks Surge, Switchback
P/26	Fixed/Height Adjustable Benching Prise, HiQ
P/27 P/28	Screens Motif, Modesty Screens Doodle
P/29 P/30 P/31 P/32 P/33 P/34 P/35	Accessories Mobio, Unity G2 eBEAM, EON, Current, Power Strip Cable Caddy Pencil Drawers, CPU Storage, Under Des Mobile Pedestal Laptop Tray, Keyboard Trays Keyboard Mechanisms Lighting, Anti-Fatigue Mat, High Tide
P/36-39 Back Cover	Find Your Seat Showrooms/Contact Information

Task Chairs



Lavo

- Ultra-breathable, bleach-cleanable all-mesh task chair
- Floating synchro mechanism + mesh seat delivers responsive support
- Quick-access controls for seat depth, tilt tension and tilt lock with four positions
- Soft waterfall-edge seat with adjustable depth
- Adjustable lumbar plus flexing upper frame offer extra comfort



Focus

- Unique Y-shaped back support with integrated lumbar
- Midback or highback
- Two striped and three solid mesh back colors
- Five arm style and two arm pad options
- Standard or designer casters
- · Optional adjustable lumbar support



Torsa

- Cutting-edge design featuring enhanced synchro with Comfort Drive®
- Multiple frame, back support and arm color combinations
- 10 mesh back colors
- Optional adjustable lumbar support



Knack

- · Choose from task and task stool models
- Durable and ergonomic
- Five control mechanisms for comfort and support
- · Back height adjustment
- Optional ballistic nylon back



Novo

- Choose from midback task, highback task and midback stool models
- Adjustable lumbar support included
- 12 mesh back colors
- Three frame and lumbar support colors
- 13 lumbar accent colors
- Basic, standard synchro and swivel-tilt mechanism options
- Three arm types











Vectra

- Proprietary lumbar tension with quick-adjust slide knobs
- 13 accent colors
- Six colors of ultra-sheer micro mesh
- Advanced synchro mechanism and cantilever arms
- · Aerodynamic with low-profile arms and slim arm pads
- Performance casters are included.



P/4 P/5



Focus 2.0

- Slim, refined design throughout the collection
- Precision-engineered polymer back
- Swivel-tilt and enhanced synchro mechanism
- Armless, height-adjustable, height-/width-adjustable or fully adjustable arms
- Color options: 3 frame, 4 base,
 19 mesh, and 12 accent
- Adjustable lumbar included on mesh back



Hexy

- Extra-wide backrest with innovative hexagon core provides integrated ergonomics
- Ultra-supportive performance mesh fuses with a lightweight frame
- Aerodynamic adjustable arms and pull handle offer active comfort and convenience
- 10 mesh colors and three frame colors let you customize your way
- Mechanism options: Basic, standard synchro or swivel-tilt
- Adjustable arm options, height only or height and width



Amplify

- Choose from midback mesh, highback mesh or highback upholstered task models
- Task stools come in midback mesh or highback upholstered models
- Multiple frame, back support, arm and base color combinations
- Adjustable lumbar support
- 10 mesh back colors
- Mesh back model features contrast stitching
- Enhanced synchro or swivel-tilt mechanism



Wit

- Choose from midback task, highback task and task stool models
- Adjustable lumbar support included
- Built-in pull handle
- Four woven striped and 12 solid mesh back colors
- Three frame colors



Non-Stop

- Solid steel infrastructure and sculpted foam cushions for 24-hour ergonomic support
- Reinforced steel-plate back height adjustment
- Size 3 weight capacity: 500 lb



ReAlign

- Choose from midback task, highback task and task stool models
- Six control mechanisms
- Slim, modern profile
- Ergonomic concave/convex back
- Back height adjustment

P/6 P/7

Task Chairs



Ozmo

- Mobius-inspired fluid arm wraps around
- Breathable, bleach-cleanable mesh back
- Padded waterfall seat
- · Light task or task stool
- Balance-tilt with height adjustment, or height-adjust only
- Color options: 10 mesh, 12 accent, and 3 frame





Sephen

- Designed by Claudio Bellini
- Slim silhouette looks good from every angle
- Distinctive wraparound cast aluminum arms
- Low-, high- and executive-back models
- 350 lb weight capacity warranty





Mavic

- · Designed by Martin Ballendat
- Slim single-piece frame design
- Swivel-tilt or weight-activated mechanism
- 8-hour endurance cushion
- Built-in lumbar support from tension mesh
- Tapered seat pan
- Three frame and base, 10 mesh and 12 accent color options



Sona

- Designed by Jorge Pensi
- · Easy back height adjustment
- 11 designer knit colors
- Waterfall seat promotes proper leg circulation
- Optional pull handle for easy mobility



TR2

- · Internal back height adjustment
- Five control mechanisms for motion and comfort
- Waterfall seat promotes proper leg circulation
- Six arm styles



Prava

- Sleek European design by Jorge Pensi
- Plush molded-foam construction with double-stitch detailing
- Three arm styles and four base options
- Highback models feature matching headrest option

P/8

Executive & Conference Chairs



Glove

- Choose from executive, conference and task chairs in midback or highback models
- · Luxurious pillow-top padding
- Executive model features an ergonomic, one-piece shell and optional button detail

Stacking/Nesting Chairs



Flyte

- Slim modern design fits any space education, training, multipurpose and more
- Stacks up to 4 chairs and nests endlessly
- Handy latch securely locks the seat with a satisfying click
- Clean-out space and steel frame plus plastic shell and vinyl options
- 12 breathable mesh colors; 3 plastic shell colors; 2 leg and arm colors



Movi

- Choose from nester, light task & task stool models
- Easier to nest thanks to a slim, lightweight frame
- Flexes at the hip 14 degrees for enhanced comfort
- Available in mesh and upholstered back
- Three back frame & arm colors
- Three base frame & caster colors
- 12 mesh colors
- Fixed arm or armless option
- 300 lb weight capacity warranty









Rio



- ARC Technology® weight-assisted flexback
- 14 plastic shell color options
- Folding tablet arm optional
- Three frame finishes with matching arm pads



P/10 P/11

Stacking/Nesting Chairs



Lumin

- Contemporary design with perforated back
- 4-leg and wire rod stacking chair, counter and bar stools, light task and task stool models
- Fully upholstered, upholstered seat only or plastic
- 14 plastic shell color options
- · Optional folding tablet arm
- Three frame finishes with matching arm pads



Rowdy

- Sturdy wire-frame construction
- 14 plastic shell color options
- Cutout handle for easy mobility
- Black or chrome frame
- Plastic model stacks 15 on the floor, 40 on the optional cart
- CAL 133 approved models



InFlex

- Innovative flex disc system emulates the human spine
- · Task, side and stool models
- Upholstered armless models stack
 5 on the floor, 10 on the optional cart
- Fully upholstered, upholstered seat only or plastic
- Multiple plastic shell color options
- Optional tablet arm
- Plastic models stack 5 on the floor,
 12 on the optional cart



Anytime

- Perforated shell keeps you cool and comfortable
- Choose from task, side and stool models
- Fully upholstered, upholstered seat only or plastic
- Multiple plastic shell color options
- Cutout handle for easy mobility
- Black or silver tubular frame
- Stacks 6 on the floor, 8 on the optional cart



Relay

- Choose from task, side and multipurpose nester models
- Durable, structurally reinforced back
- Made from high-impact polypropylene
- · Multiple plastic shell color options
- Stacks 5 on the floor, 5 on the optional cart
- All nesting styles vertically stack 3 on the floor



Qwiz

- Flip-up seat for high-density nesting
- Perforated seat and back for breathability
- Three shell and frame colors
- 12 bleach-cleanable mesh back colors
- Upholstered seat or fully upholstered
- Interlocking system for easy ganging
- · Available as an armless option
- Performance casters or standard multi-surface glides







Stacking/Nesting Chairs



Sprout

- Ergonomic contouring with 10-degree flexing back provides superior comfort
- Slim lines and silhouette complement an array of environments
- · Large clean-out makes cleanup quick
- Ganging option locks chairs together effortlessly
- 9 shell colors and 2 frame colors
- 300 lb weight capacity warranty









Orbix

- · Upscale stacking chair with bold lines
- Ultra-supportive, extra-wide backrest
- Hundreds of diamond-cut perforations offer unmatched breathability
- Integrated clean-out makes it easy to wipe down
- Collection includes wire rod, bar stool, light task and task stool
- Plastic wire rod stacks 6 on the floor (25 on a cart); plastic bar stool stacks 6 on the floor

Side/Guest Chairs



Cora

- Easy to maintain with clean-out space and field-replaceable components, including seat and back
- Wall-saver frame keeps everything fresh, preventing scuffs and marks
- Looped arms are streamlined yet wide enough to sit down and get up with ease
- 15,000+ textiles plus bleachcleanable, ballistic nylon and multi-upholstery options
- Curated collection with five weight capacity warranties: guest (500 lb), midsize (600 lb), bariatric (750 lb), easy-access hip (500 lb), and stool (500 lb)



Freelance

- Side, stool and bariatric models
- Multiple plastic shell colors
- Two frame finishes
- · Comes in fabric, vinyl or plastic
- Bariatric models rated to 500 or 1,000 lbs
- Stacks 4 on the floor, 6 on the optional cart



Mika

- · Designed by ITO Design
- Base options include 4-leg, wire rod, wire rod counter stool and wire rod bar stool
- Single-piece shell with 15 degrees of backrest flex
- Sculpted shell provides a natural cradle
- Optional 2/3 upholstered seat
- · Three neutral shell colors
- White, black, fog and chrome frame finishes
- Upholstered model stacks up to 9 chairs on the floor









P/14

Side/Guest Chairs



Ioniq

- · Breathable back with built-in lumbar
- Minimalist-designed mechanism
- Edge-to-edge cushion
- Fully integrated armrests
- Single-piece sculpted shell
- 4-leg, 4-star or 5-star base
- Performance casters (5-star base) or glides



Axys

- Sculpted contouring with padded seat
- Double-needle and French seam border
- Commercial-grade durability
- Three distinctive shells
- Five models: guest, lounge, light task, bar stool, and counter stool
- Distinct wire rod X-pattern
- 5-star base available



Wit Side

- Complements Wit task chair and Wit task stool
- Upholstered seat or plastic seat in three colors
- 12 Thintex® and mesh back colors
- Built-in pull handle
- · Black or silver frame
- Wall-saver frame design



Focus Side

- Mesh back, wood back or fully upholstered
- 15 mesh back colors*
- Two wood back styles in four finishes
- · Black or silver accents
- Mesh/upholstered models stack four/three on the floor, five/ three on the cart

*In addition to the standard Focus mesh colors, Focus Side is available in the same mesh colors as Amplify.



Achieve

- Ergonomically contoured shape for maximum support
- Waterfall seat promotes proper leg circulation
- · Wall-saver frame design



Baja

- Scale and sculpture offer a roomier, more comfortable sit
- Seamless design and broad collection create cohesion in any space
- Residential-inspired features and options, including standard and low-back stools
- Responsive, single-piece shell offers 18 degrees of backrest flex
- Bases include wire rod, wire rod stool and 4-leg with casters or glides

P/16 P/17

Lounge



Sable

- Residential-inspired lounge with contract-grade construction
- Refined, modern styling with customizable tapered steel legs
- Modular construction allows for easy parts replacement
- Club, settee, sofa, 2-seat and 3-seat benches



Axys

- Sculpted contouring with padded seat
- Double-needle and French seam border
- · Commercial-grade durability
- Three distinctive shells
- Five models: guest, lounge, light task, bar stool, and counter stool
- Distinct wire rod X-pattern
- 5-star base available



Lumo

- Design by CLAUDIO BELLINI Studio
- Plush cushions and signature pillowy arms
- Modular, including corner and bench options
- Daisy-chain or standalone power options
- Powder-coated or wood grain steel legs
- Hidden clean-out



Gobi

- · Minimalist design
- Crisp lines and tailored stitching
- · Flared arms offer more room
- · Soft, sculpted curves
- Multiple upholstery options on seat cushion
- Optional auto-return cylinder base
- · Metal base available in three finishes



Clova

- Best of NeoCon Gold award winner from CLAUDIO BELLINI Studio
- Residential-inspired with commercial durability
- Tailored stitching and a sculpted silhouette
- Multi-upholstery + 7 finish options
- Choice of 4-leg wood, 4-star metal, or light task base





Envoi

- Designed by Claudio Bellini
- Backrest flexes
- Petal-like pieces surround with comfort
- Available in midback or highback
- 4-star base available in three wood or metal finishes
- Optional auto-return cylinder base
- · Dual-fabric seat cushion

P/18 P/19

Lounge



Composium

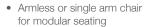
- Club, settee, sofa, ottoman and three bench sizes
- Durable steel-rail construction.
- PatternMatch® expertise and multiple-upholstery option
- Field-replaceable parts
- Three arm shape options, three back types, four valance styles, 11 foot styles
- Power module option



- Designed by Claudio Bellini
- Lightweight, modern look with slim ribbon legs
- Single seats and 2- and 3-seater benches
- Designed for traditional and modular configurations

See page 22 for Cameo tables.

Visit Modular



- Multiple upholstery options
- 10 foot styles
- · Ganging brackets available
- Back hook/handle and tablet arm options
- Power module option

Nano

- Effortless and fun to design
- Reconfigurable on the spot to adapt to any space
- Dual-upholstery option for a more refined look
- Two solid surface and five laminate tabletop options

Lounge



Paséa

- Designed by Qdesign
- Wide variety of bench, seat and ottoman options
- Rectilinear and curvilinear setups
- · Promotes active working posture
- Extra convenience with power options





Tandem



Kindl

- Comprehensive collection of seating options — Guest, Bariatric, Freespan and Tandem
- 100% steel wall-saver frame with discreet clean-out
- Glass-filled nylon arm cap and optional underside splash guard
- Adjustable glides ensure a level experience on any surface
- 12 year, 24/7 with a structural lifetime warranty

See page 22 for Kindl linking tables.

Aviera



- Wall-saving frame design with clean-out space
- Steel understructure with metal joints
- Easy-to-clean aluminum frames
- · Available in 4 wood frame finishes
- Field-replaceable parts
- PatternMatch® and moisture barrier available

See page 22 for Aviera linking tables.

P/20 P/21

Occasional





Kindl Linking Tables

- Linking tables connect Kindl start/ center/end configurations
- Available as center in-line and 90* corner table
- Available in grade 1 and grade 2 laminates
- Field-replaceable parts

See page 21 for Kindl chairs and multiseating.

Center 90° Square

90° Round

Aviera

- Tables link to Aviera chairs and multi seating
- Build table tops in wood, laminate or solid surface material
- Choose from one solid surface, four wood and nine laminate finish options
- Select wood or metal legs

See page 21 for Aviera chairs and multiseating.

Cameo

- · Complement seating with freestanding and modular inline tables
- · Build tables using five laminate top options

See page 19 for Cameo chairs.





Uni



- · Ample surface provides plenty of room to work
- Sleek laminate top features a low-profile knife edge
- Easy-grip finger groove makes moving easy
- Durable base is ultra-slim for safer high-traffic areas
- Multi-surface glides enhance mobility while protecting floors
- Top: 14 inches (D) x 20 inches (W) x .75 inches (H)
- Base: 11.6 inches (D) x 17.6 inches (W) x .25 inches (H)
- Overall height: 25.5 inches
- 100 lb weight capacity warranty

Mezzanine

- Stain-to-match program
- · Cube or occasional design
- · Four custom stain finishes
- Three edge styles and multiple leg heights and designs





P/22 P/23

Training/Meeting/Café Tables

Parallon

- A broad yet curated collection that's easy to specify across countless applications
- Training, collaboration, café or occasional enjoy a variety of table types, tops, bases and more
- Multiple power solutions include standalone corded power, daisy chain corded power, and hardwired power options
- · Powder-coated metal finishes in black, white or silver
- Multiple durable laminate options



Tensor

- Steel dual-isosceles triangle design evenly distributes and supports weight throughout
- Accommodates tabletops from 30 inches (D) x 30 inches (W) to 30 inches (D) x 72 inches (W)
- · 300 lb weight capacity warranty



Height Adjustable Desks



Surge

- Height range of 28-47.7 inches (including 1-1/8 inch top)
- Weight capacity warranty, including worksurface: Rated load is 250 lb at 10,000 cycles; maximum load is 265 lb
- Quick installation features an enhanced and exclusive locking mechanism
- Advanced anti-collision sensor stops (and retracts) the table upon contact with any objects



3-Stage

Switchback

- Home Edition height range: 28-47 inches (including 1-1/8 inch top)
- 3-Stage and 3-Leg height ranges: 22.6-48.7 inches (including 1-1/8 inch top)
- Push-button controls with four usercustomized positions
- · A wide array of laminate options
- 3 durable powder-coated metal finishes in silver, black or white
- Adjustment speed: 1.5 inches per second





Fixed / Height Adjustable Benching



2 Seat Single Side



2 Seat Back to Back

Prise

- · Steel frame construction
- Power and cable management included
- Center aluminum extrusion makes screen mounting easy
- Available in 2, 4, 6, and 8 seat options

HiQ



- Take ergonomics to a new level with push-button height adjustability
- Customize build-outs to fit your corporate, healthcare and education environments
- Maximize power and data access with up to six outlets per workstation
- Add a little privacy in shared setups with any Motif or Doodle screen as well as optional laminate boundary screens

Screens



Motif: Worksurface


- Get customized privacy with durable fabrics designed to heal from pins, thumbtacks and more that are bleach-cleanable
- Eco-friendly, single-piece construction features a HexaCore honeycomb center, providing rigidity with less weight
- Compatible with most mounts, including edge, middle, top, midway, freestanding, panel and height-adjustable

Motif: Freestanding



- Mobile and freestanding screens are an easy-to-deploy solution for environments always in motion
- Quick installation creates colorcoordinated spaces in minutes
- Durable fabrics designed to heal from pins, thumbtacks and more
- Find privacy with fabrics that are bleach-cleanable
- Eco-friendly, single-piece construction features a HexaCore honeycomb center, providing rigidity with less weight

Fabric



Modesty Screens

- Innovative fabric surface heals from pins, thumbtacks and more
- Durable laminate extends space privacy with elevated design
- Frosted acrylic provides essential privacy and cleanability
- Lightweight material offers greater resistance to impact compared to glass
- · Quick installation with minimal tools
- Wide range of sizes to fit almost every configuration

P/26

Description of the second of t

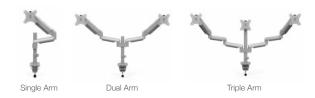
Doodle: Worksurface

- Non-ghosting, durable writing surface can withstand endless scribbles and wipes
- Compatible with dry erase and wet erase markers
- Slim, straightforward design mixes well with any workspace
- Compatible with most mounts, including edge, middle, top, midway, freestanding, panel and heightadjustable

Monitor Arms

Mobio

- Single-desk, dual-desk and dual-array configurations
- Includes surface clamp and grommet mount, ideal for all desk mounting configurations
- Compact arm design maximizes desktop space
- Die-cast aluminum construction ensures stability and performance
- Optional add-on power modules or pass-through USB cables
- Power-Ready monitor arms with both USB-A and USB-C outlets available



Unity G2

- Weight range: up to 17.6 lb per arm
- Maximum monitor size: 29 inches diagonal; 25.3 inches wide
- Maximum arm extension: 20.92 inches
- · Gas height-adjustable
- 75 mm and 100 mm VESA mount
- 12 inches of lift
- 180-degree pan and 360-degree rotation



Power



eBEAM

- Route power to workstations
- Cable management accessories
- · Movable leg positions
- Seamless screen integration
- Toolless power installation
- Data adapter kit included





Cable Caddy

 4.93 inches (W) x 36 inches (L) x 6 inches (H); channel: 3.85 inches (W) x 36 inches (L) x 2 inches (H); desk attachment: 1 inches (W)



EON

- Choose from dual-outlet or singleoutlet/dual-USB setups
- AC outlet: 15A, 125V, 60Hz
- Quick-charge USB outlets: 3.1A, 5V
- · Installs with surface mount clamp



Cable Caddy: Basket

- Silver and black finish options
- 6.13 inches (W) x 26.07 (L) x 6.36 inches (H); power strip platform: 4.81 inches wide



Current

- 3 outlets, 2 USB ports
- 15A, 125V
- Cord: 10 feet
- Surge protection: 510 joules
- Two USB charging ports; 3.1A combined



Cable Caddy: Slim

- Black finish only
- 2.50 inches (W) x 49 inches (L) x 1.13 inches (H)
- Wire channel: 1.59 inches (W)
- 6 inches (W) x 26 inches (L) x 6 inches (H)



Power Strip

- 15A, 125V
- · Cord: 8 feet
- 15-amp on/off switch with built-in circuit breaker
- Surge protection: 450 joules, LED indicator

P/30 P/31

Storage Solutions



Rectangular Drawer



Pencil Drawers

- Divided storage compartments for pens, pencils and other small supplies
- Includes easy-to-follow assembly instructions
- Rectangular drawer 18.125 inches (W) x 22.75 inches (L) x 1.94 inches (H)
- Half Moon drawer
 8.23 inches (W) x 13.60 inches (L)
 x 1.35 inches (H)
- Drawer extends 11.5 inches



Laptop Tray

- Adjusts left to right to fit in tight places
- Includes mechanism, track and mounting hardware
- Available in black finish only



Keyboard Trays

- Mouse on the same plane as keyboard instead of above or below
- Easily switch from left-to right-handed
- Includes mouse pad and mouse guard



CPU Storage

- Supports most PC sizes (up to 52 inches in perimeter)
- Retracts on a 17-inch track with 360-degree swivel
- Quick and easy adjustments with an Allen key
- Weight capacity warranty: Up to 75 lb



Mini Platform

- Full functionality in small, compact package
- 19" wide



Under Desk

- Slide-and-swivel movement makes adjustment easy
- Features a 17-inch track
- Supports sizes 3.75-10.5 inches (W) x 16.5-24 inches (H)
- Weight capacity warranty: Up to 22 lb



Crescent Board

- Designed to attach and function without a track
- Easily attaches below top to avoid crossbar interference



Mobile Pedestal

- Optional cushion with colorful upholstery options
- · Silver, black and white finish options
- 14.25 inches (W) x 19.625 inches (L) x 19.25 inches (H)



Swivel Board

- Swivel mouse tray with tilt adjustment
- Mouse pad includes palm rest and mouse guard

P/32 P/33

Storage Solutions



Keyboard Mechanisms

- Lift & lock provides 7 inches of height adjustment
- Includes knob for manual tilt adjustment
- 21.75-inch track





- Motion-activated power button
- Built-in 12-hour automatic shut-off feature
- Mounts allow for infinite tilt adjustment for focusing the light



Premium Lift & Lock



- Lift & lock height adjustment with automatic tilt adjustment
- Patented height and tilt indicator
- 21.75-inch track

Desk Accessories



Mini Trackless

- Designed to attach and function without a track
- Easily attaches below top to avoid crossbar interference



Anti-Fatigue Mat

- Provides premium ergonomic comfort
- Durable single-piece construction
- 20 inches (D) x 30 inches (W)



Sit to Stand

- Lift & lock height adjustment with height range from 8 inches above the track to 6 inches below
- Control for tilt adjustment
- 23-inch track



High Tide

- Infinite height-adjustment increments with lockable gas spring
- Desktop supports up to 33 lb
- Desktop size: 17.8 inches (W) x 32.5 inches (L)

P/34 P/35

Find Your Seat

READY, SET, CUSTOMIZE Configure any of our task chairs to suit your space — we've got one for every











LIGHTEN UP Our multipurpose chairs are also

configurable as light task chairs.



































Non-Stop





P/37 P/36

Find Your Seat

THE HIGHER-UPS Discover customizable highback seating for executive and conference spaces.



VERSATILE STYLE Lightweight and easy to clean, our multipurpose chairs come in stackable, tablet-arm and nesting styles.



Sprout

Orbix

InFlex

Rowdy

PICK YOUR STOOL STYLE Many of our task chairs come in adjustable stool styles for counter-level workstations and bar spaces.



WE'RE RAISING THE BAR Our multipurpose chairs are also configurable as light task stools.



P/38 P/39

Cora

SitOnIt • Seating®

6415 Katella Avenue, Cypress, CA 90630

SHOWROOMS

Cypress

6415 Katella Avenue Cypress, CA 90630

Chicago

222 Merchandise Mart Plaza, Suite 1150 Chicago, IL 60654

New York

261 5th Avenue, Suite 2303 New York, NY 10016

San Jose

60 South Market Street, Suite 1150 San Jose, CA 95113

Los Angeles

527 W 7th St, Floor 13 Los Angeles, CA 90014

For the name and number of your local representative, contact us below or visit our website.

SitOnIt Seating

(888) 274-8664 | sales@sitonit.net | sitonit.net

The images used within this website or document represent the logical use of the product(s) offered. The textilles, frame colors, accessories and options depicted are subject to change without notice. Refer to the current price list or contact Customer Experience for the most up-to-date product information and specifications.

SitOnIt Seating, Achieve, Amplify, Anytime, Aviera, Axys, Baja, Cameo, Clova, Comfort Drive, Cora, eBEAM, Envoi, EON, Composium, Doodle, Focus, Freelance, Glove, Gobi, Hexy, HIQ, InFlex, Ioniq, Knack, Lavo, Lumin, Lumo, Mavic, Mika, Mezzanine, Modesty, Movi, Mobio, Non-Stop, OnCall, Orbix, Ozmo, Paséa, Prava, Prise, Qwiz, ReAlign, Relay, Rio, Nano, Novo, Rowdy, Sona, Sprout, Surge, Switchback, Torsa, TR2, Uni, Unity G2, Vectra, Visit Modular and Wit are trademarks or registered trademarks of Exemplis LLC. All other trademarks are the property of their respective owners.